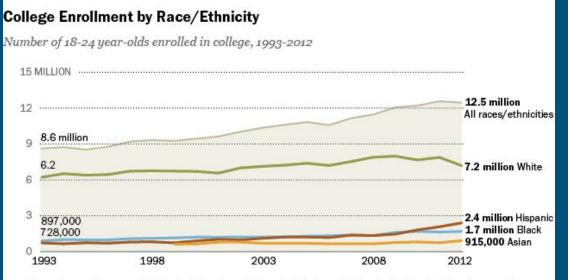
The Orchestra as Inclusive Classroom

Being Part of the Solution

® Jaemi Blair Loeb, 2018. All rights reserved.

Definitions ® Jaemi Blair Loeb, 2018. All rights reserved.

Diversity



Note: Hispanics are of any race. Whites include only non-Hispanics. Blacks and Asians include both Hispanics as well as non-Hispanics. Data prior to 2003 for Asians include those identifying themselves as "Asian or Pacific Islanders." Census bureau began reporting data for Asians in 1999.

Source: Census Bureau Historical Tables on School and College Enrollment, October Current Population Survey

PEW RESEARCH CENTER


® Jaemi Blair Loeb, 2018. All rights reserved.

Definitions


Inclusivity
- thriving




Percent of public high school graduates, 2011-2012 school year



Percent of 18-24 yr olds enrolled in college, 2012



Percent of 25-29 yr olds with a bachelor's degree or higher, 2012

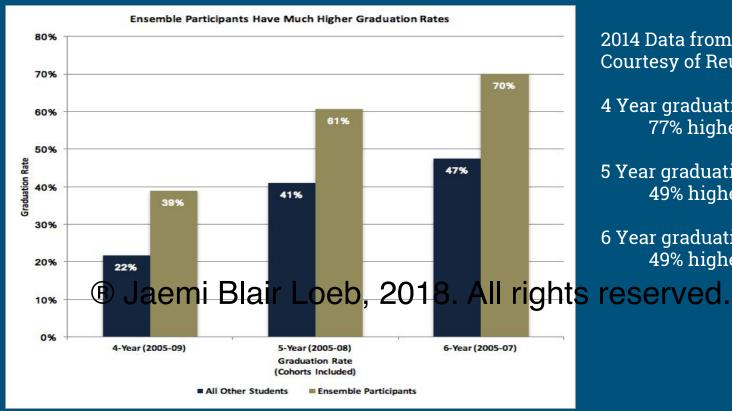


Note: Hispanics are of any race. Whites include only non-Hispanics. For the high school graduate and bachelor's degree attainment figures, blacks and Asians include only non-Hispanics. For college enrollment figures, blacks and Asians include both Hispanics as well as non-Hispanics. "Other" includes small groups such as American Indians and those identifying as multiracial.

Source: U.S. Department of Education, National Center for Education Statistics; Pew Research Center tabulations of the March 2012 Current Population Survey Integrated Public Use Micro Samples (IPUMS); October 2012 Current Population Survey

PEW RESEARCH CENTER

® Jaemi Blair Loeb, 2018. All rights reserved. What is our impact?

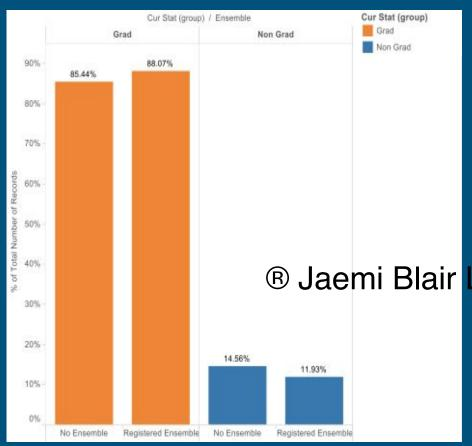


2014 Data from Hunter College Courtesy of Reuben Blundell

4 Year graduation rate: 77% higher

5 Year graduation rate: 49% higher

6 Year graduation rate: 49% higher

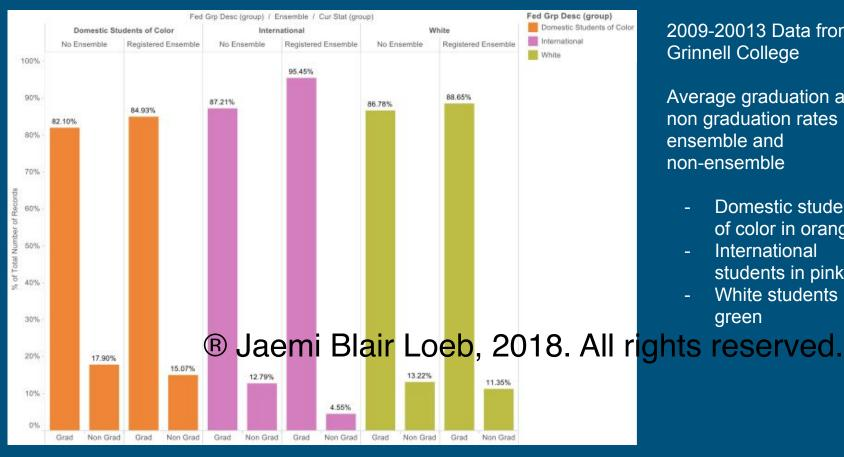


2009-20013 Data from Grinnell College

Overall percentages of students that graduate (orange) and those that don't (blue).

 Non-graduation can be due to transfer, medical withdrawal, or academic withdrawal

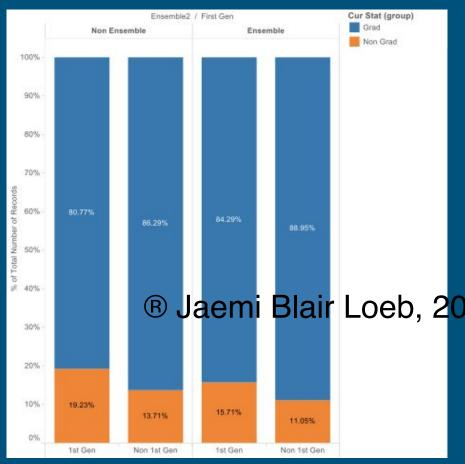
® Jaemi Blair Loeb, 2018. All rights reserved.



2009-20013 Data from Grinnell College

Average graduation and non graduation rates for ensemble and non-ensemble

- Domestic students of color in orange
- International students in pink
- White students in green

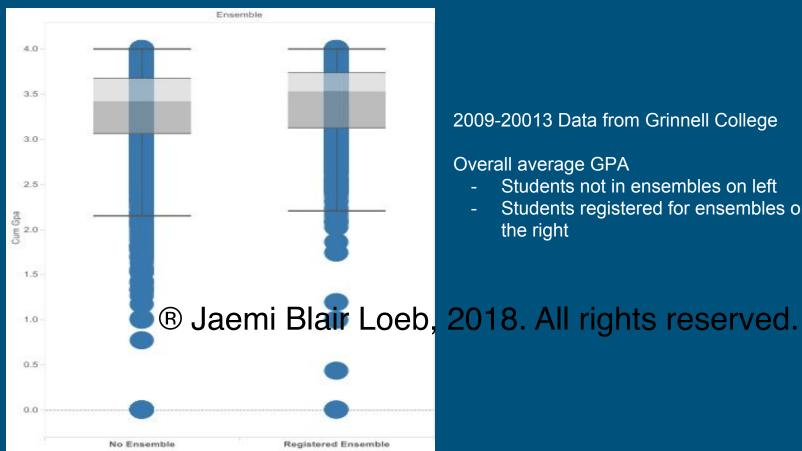


2009-20013 Data from Grinnell College

On the left, graduation rates for first-generation college students not in ensembles.

On the right, graduation rates for first-generation college students in ensembles.

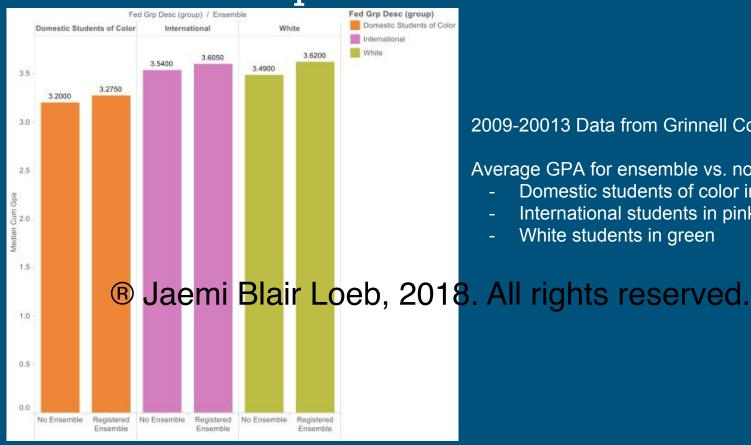
® Jaemi Blair Loeb, 2018. All rights reserved.



2009-20013 Data from Grinnell College

Overall average GPA

- Students not in ensembles on left
- Students registered for ensembles on the right

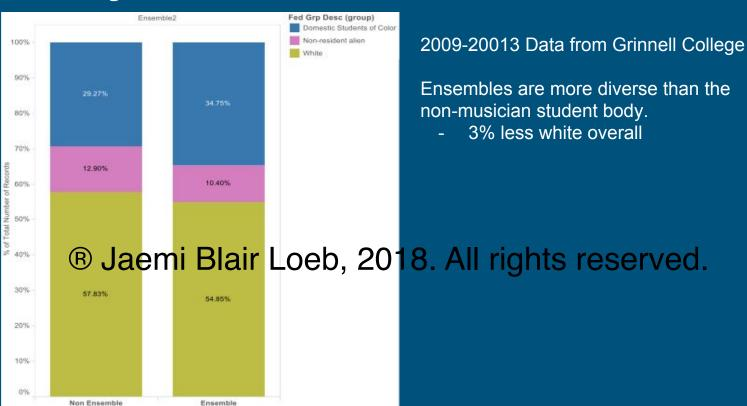


2009-20013 Data from Grinnell College

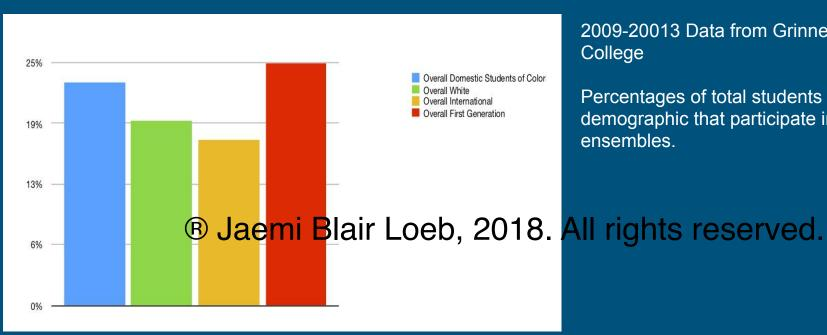
Average GPA for ensemble vs. non-ensemble

- Domestic students of color in orange
- International students in pink
- White students in green

Why should we care?



Why should we care?



2009-20013 Data from Grinnell College

Percentages of total students by demographic that participate in ensembles.

What can we do?

Susan Ambrose, Michael Bridges, Michele DiPietro, Marsha Lovett, and Marie Norman, *How Learning Works*. Jossey-Bass, 2010.

ISBN: 0470484101

Students are people, too. They don't leave their lives at the door.

What can we do?

- ® Jaemi Blair Loeb, 2018. All rights reserved.
- 1. Resist a single right answer
- 2. Examine your assumptions/biases
- 3. Use multiple and diverse content and examples
- Use syllabus and first impressions to establish climate and reduce anonymity
- 5. Don't shy away from sensitive topics
- 6. Set up a process for feedback on climate
- 7. Think critically about your audition process

To sum up...

Diversity demands inclusivity

We can have a real impact on our students' success

For practical advice: Susan Ambrose, Michael Bridges, Michael DiPietro, Marsha Lovett, and Marie Norman, *How Learning Works*. Jossey-Bass, 2010.

ISBN: 0470484101

For future data or slides: jaemiloeb@gmail.com